

# Asia Campus Learning & Common Spaces Seating Plan

**Operations & Campus Services** 

Version 1.8 | 29 March 2022

INSEAD Campus Services Asia

T: +65 6407 7111

E: Operations.Sg@insead.edu

www.insead.edu Asia Campus - 1 Ayer Rajah Avenue 138676 Singapore



#### Content



Sea	ting Capacity	
•	Auditorium, Amph	ni & Flatroom Capacity 4
•	<b>BOR Capacity</b>	5
•	Meeting Room Ca	apacity6
<u>Audi</u>	torium Room Layo	ut & Seating Plan
•	Auditorium	7
<u>Amp</u>	hi Room Layout &	Seating Plan
•	Amphi 101	8
•	Amphi 102	g
•	Amphi 103	
•	Amphi 104	11
•	Amphi 105	
•	Amphi 106	
•	Amphi 307	14
•	Amphi 1031	
•	Amphi 1032	
•	Amphi 3083	17
•	Amphi 3084	
	•	

<u>la</u>	<u>troom Room Layout &amp; S</u>	<u>seating Plan</u>	
•	Flatroom 1015		
	- Boardroom Setup (I	Default)	19
	- Classroom Setup		20
	- Theatre Setup		21
	- Cluster Setup		22
	- U-Shape Setup		23
•	Flatroom 1017A		
	- U-Shape Setup (De	efault)	24
•	Flatroom 1017B		
	- Boardroom Setup (I	Default)	25
•	Flatroom 1017A/B		
	- U-Shape Setup (De	efault)	26
	<ul> <li>Theatre Setup</li> </ul>		27
	<ul> <li>Cluster Setup</li> </ul>		28
	- Boardroom Setup		29
	<ul> <li>Classroom Setup</li> </ul>		30
•	Flatroom 359		
	- Classroom Setup ([	Default)	31
	<ul> <li>Theatre Setup</li> </ul>		31
	- Cluster Setup		33
	<ul> <li>U-Shape Setup</li> </ul>		34

#### Content



Flatroom Room Layout & Seating Plan
<ul> <li>Creative Garage 302</li> </ul>
- Cluster Setup (Default)35
O''' 10 T L' 0'' 0044 00
<ul> <li>Gilbert Sauvage Teaching Suite 301A 36</li> </ul>
<ul> <li>Classroom Setup (Default)</li> </ul>
<ul> <li>Gilbert Sauvage Teaching Suite 301B 37</li> </ul>
<ul> <li>Classroom Setup (Default)</li> </ul>
<ul> <li>Flatroom 2018 &amp; 4078</li> </ul>
- Cluster Setup (Default)
- Classroom Setup39
- Theatre Setup40
- Boardroom Setup41
- U-Shape Setup42
OR Room Layout & Seating Plan
Main Building – Open & Close BOR
- Type 1, 2 & 3
<ul> <li>LDC Building – Close BOR</li> </ul>
- Type 4. 5 and 6

F&B Spaces	
• grind&brew	45
• IN THE HUB	46
• Mezzanine	47
Other Spaces	
Research & Learning Hu	ıb48
<ul> <li>Relaxation &amp; Quiet Area</li> </ul>	49
<ul> <li>Waterlily Courtyard</li> </ul>	50
<ul> <li>Residences Courtyard</li> </ul>	51
<ul> <li>LDC Courtyard</li> </ul>	52
Summary	53

## Auditorium, Amphi & Flatroom Capacity



Room name		Capacity	
	Main Building		
Level 1	Amphi 101	89 seats	
	Amphi 102	93 seats	
	Amphi 103	86 seats	
	Amphi 104	59 seats	
	Amphi 105	55 seats	
	Amphi 106	59 seats	
	Flatroom 1015	36 seats	
	Flatroom 1017A	18 seats	
	Flatroom 1017B	16 seats	
Level 2 & 3	Auditorium	285 seats	
Level 3	Amphi 307	78 seats	
	Flatroom 359	70 seats	
	Creative Garage 302	48 seats	
	Teaching Suite 301A	18 seats	
	Teaching Suite 301B	18 seats	
	LDC Buildi	ng	
Level 1	LDC Amphi 1031	59 seats	
	LDC Amphi 1032	72 seats	
Level 2	LDC Flatroom 2018	40 seats	
Level 3	LDC Amphi 3083	54 seats	
	LDC Amphi 3084	54 seats	
Level 4	LDC Flatroom 4078	40 seats	

## **BOR Capacity**



Room name	Capacity
Main Building	438 seats
Level 2 Close BORs 237, 238, 239, 240, 241, 242, 243, 244, 245, 263, 264, 265, 266, 267, 269, 270, 271, 272, 283, 284, 285, 286 (BOR 246 will be used as an Isolation Room)	6 seats
Open BORs 247, 252, 254, 255A/B	6 seats
Open BORs 248, 249, 250, 251, 253	6 seats
Total L2 BORs : 32	192 seats
Level 3 Close BORs 336, 337, 338, 339, 340, 342, 343, 344, 345, 346, 347, 351, 352, 353, 354	6 seats
Open BORs 313, 314, 315, 316, 317, 318, 319, 320, 321, 322, 323, 324, 325, 361 A/B/C/E/F/G	6 seats
Open BORs 326, 327A/B, 328A/B, 329, 361D	6 seats
Total L3 BORs : 41	246 seats
LDC Building	186 seats
Level 2 Close BORs 2007	6 seats
Close BORs 2008	6 seats
Close BORs 2019, 2021, 2023, 2025, 2027	6 seats
Total L2 BORs : 7	42 seats
Level 4 Close BORs 4068, 4079, 4080, 4081, 4082, 4083, 4084, 4086, 4088, 4090, 4092, 4093, 4094, 4095, 4096, 4097, 4098, 4099	6 seats
Close BORs 4067, 4085, 4087, 4089, 4091, 4067	6 seats
Total L4 BORs : 24	144 seats

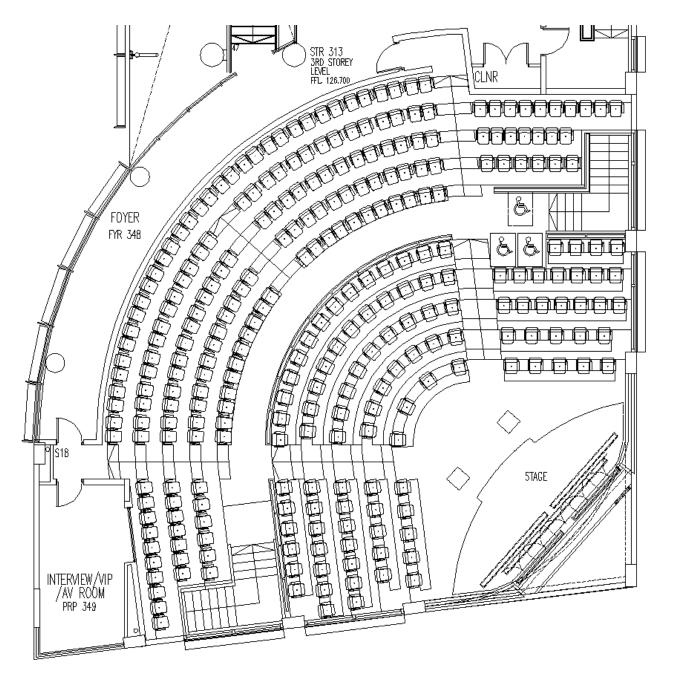
### Meeting Room Capacity



	Room name	Capacity		
	Main Building			
Level 2	223 Meeting Room (OW opp Printshop)	9 seats		
	260 Meeting Room (OW Onsite)	5 seats		
	293 Meeting Room (NW)	9 seats		
Level 3	301C Meeting Room (OW)	8 seats		
Level 4	411 Meeting Room (OW)	10 seats		
	457 Meeting Room (NW)	10 seats		
Level 5	514 Meeting Room (OW)	10 seats		
	544/5 Meeting Room (NW)	10 seats		
Level 6	654 Meeting Room (NW)	10 seats		
	Admin Building			
Level 1	1062 Meeting Room	8 seats		
	LDC Building			
Level 2	2007 Meeting Room	8 seats		
	2008 Meeting Room	6 seats		
Level 3	3073 Meeting Room	8 seats		
	3074 Meeting Room	6 seats		
Level 5	5079 Meeting Room	8 seats		
	5057 Meeting Room	10 seats		
	5058 Meeting Room	6 seats		
	5067 Conference Room	12 seats		

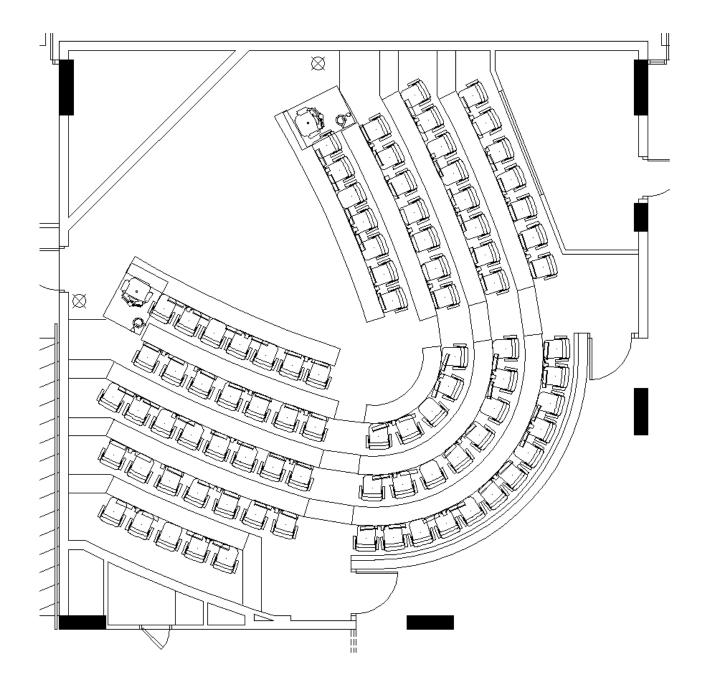
#### **AUDITORIUM**

Seating Capacity = 285 pax



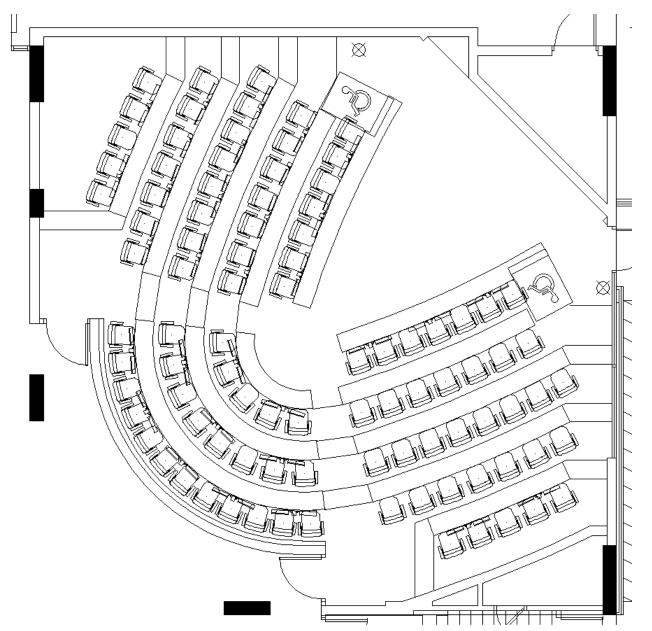


Seating Capacity = 89 pax



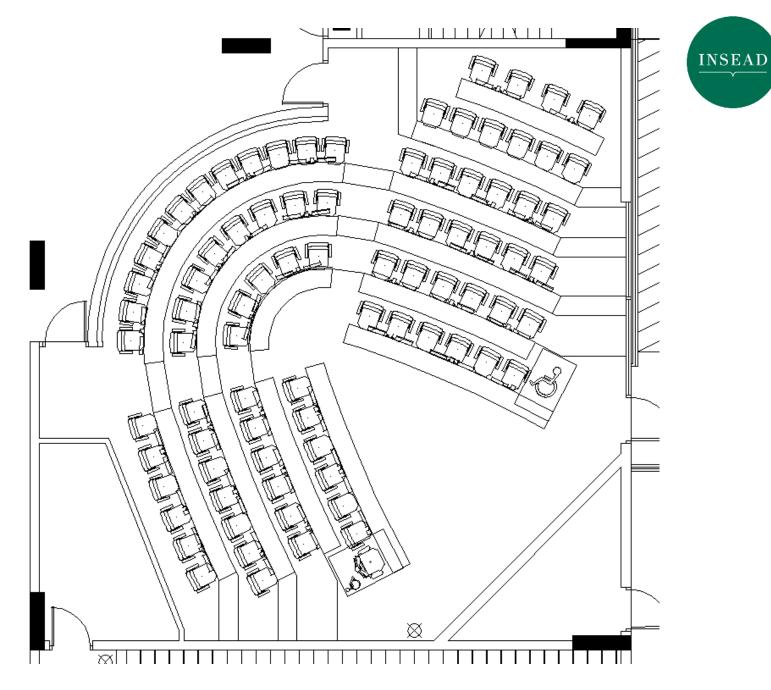


Seating Capacity = 93 pax

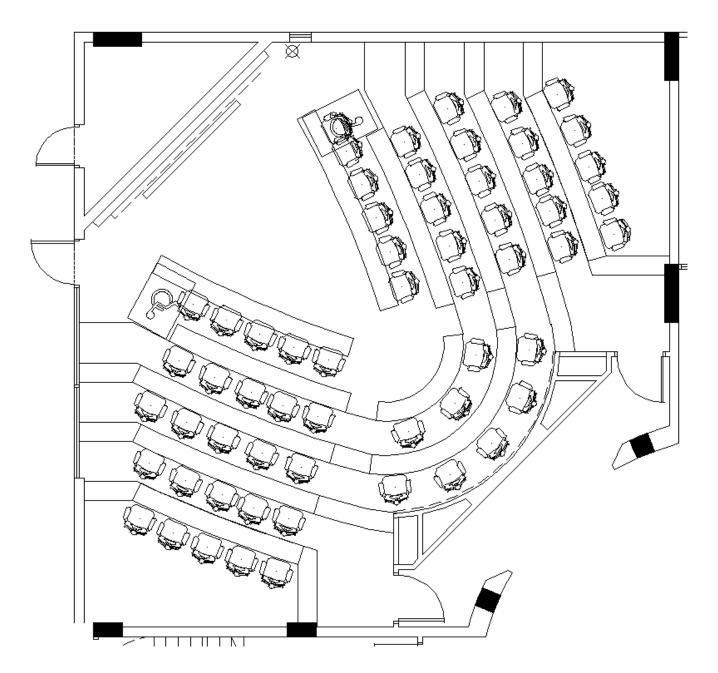




Seating Capacity = 86 pax

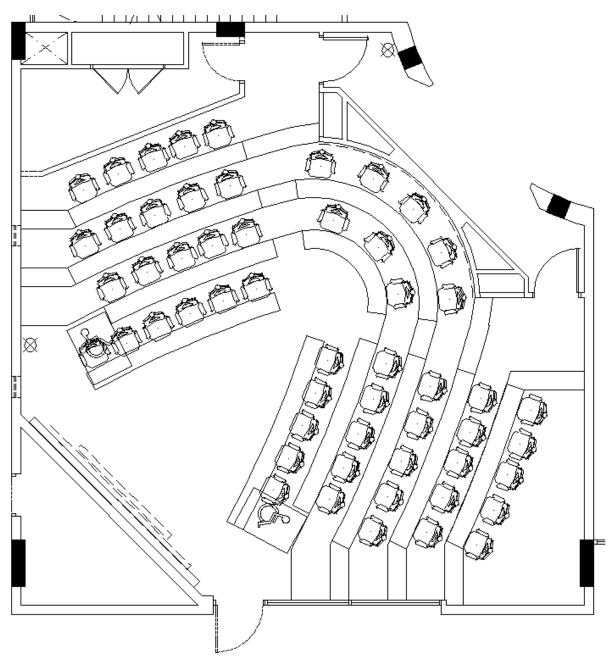


Seating Capacity = 59 pax



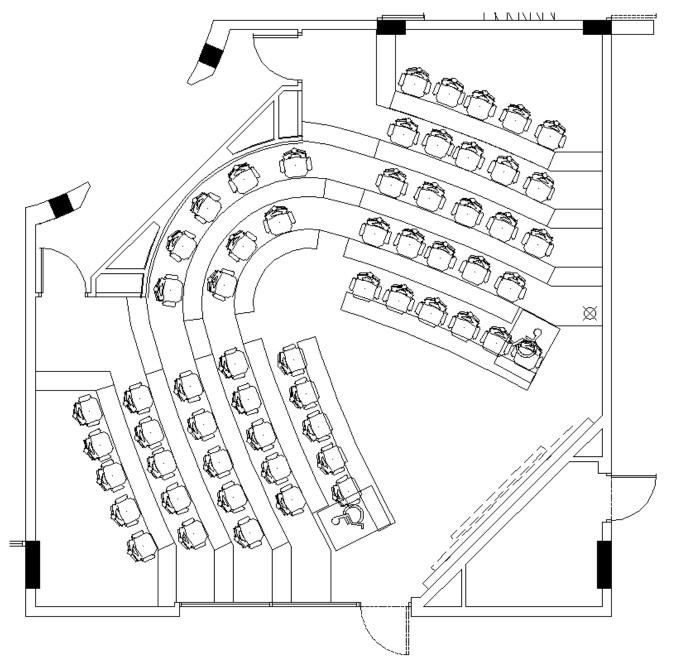


Seating Capacity = 55 pax



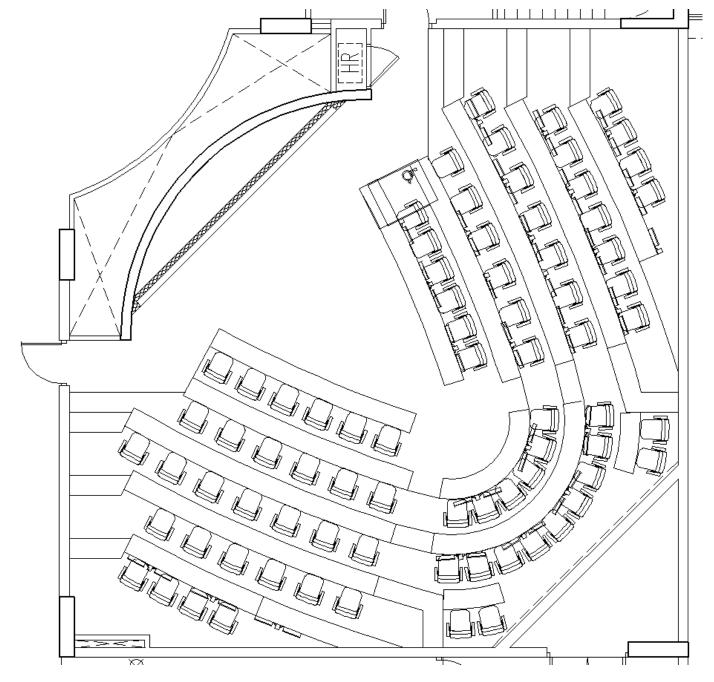


Seating Capacity = 59 pax



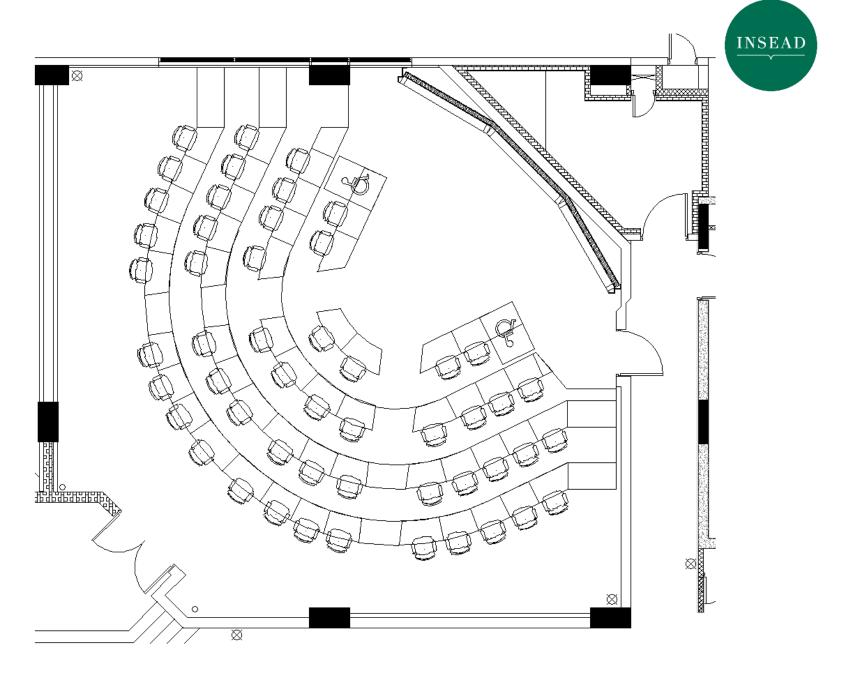


Seating Capacity = 78 pax

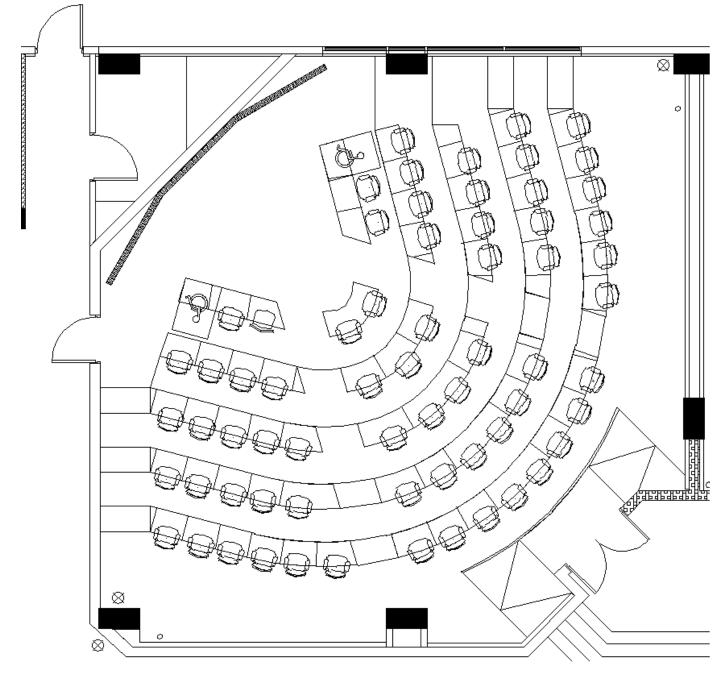




Seating Capacity = 59 pax

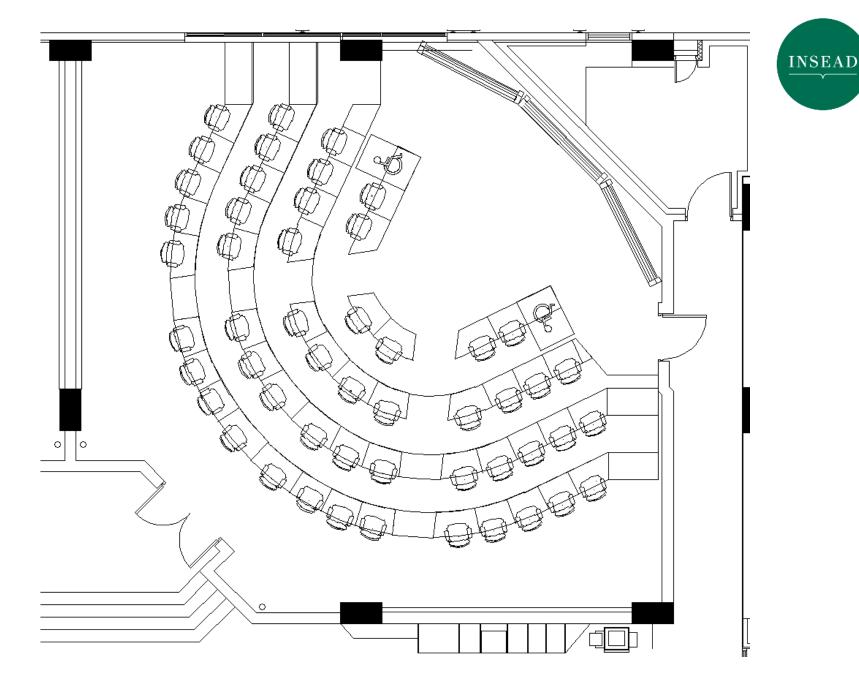


Seating Capacity = 72 pax

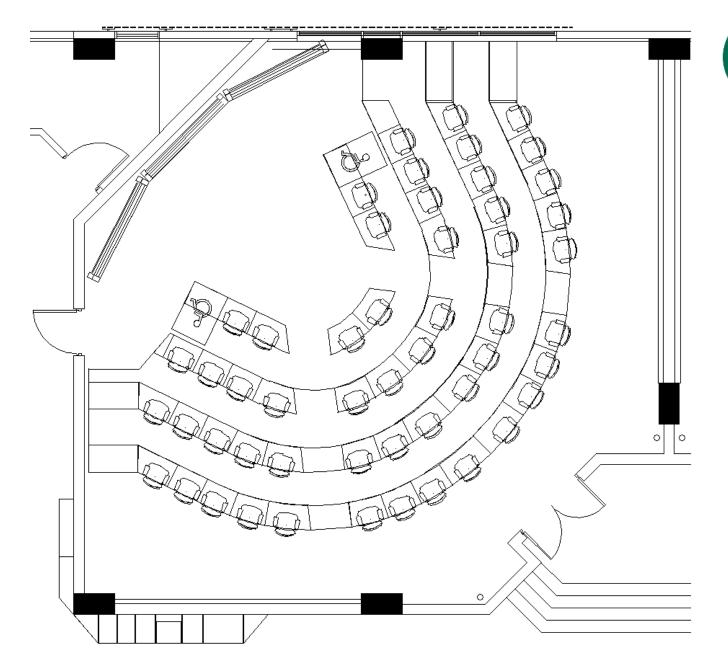




Seating Capacity = 54 pax



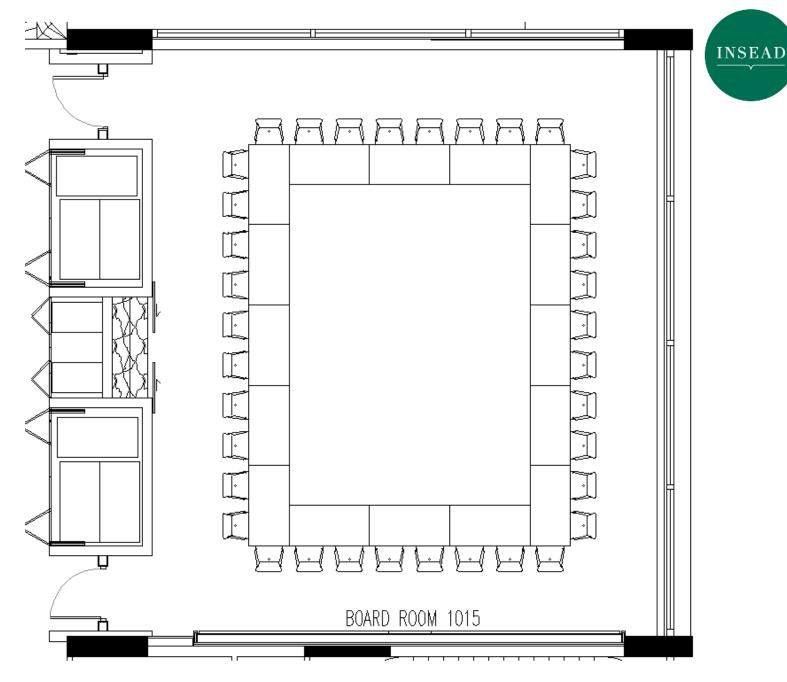
Seating Capacity = 54 pax





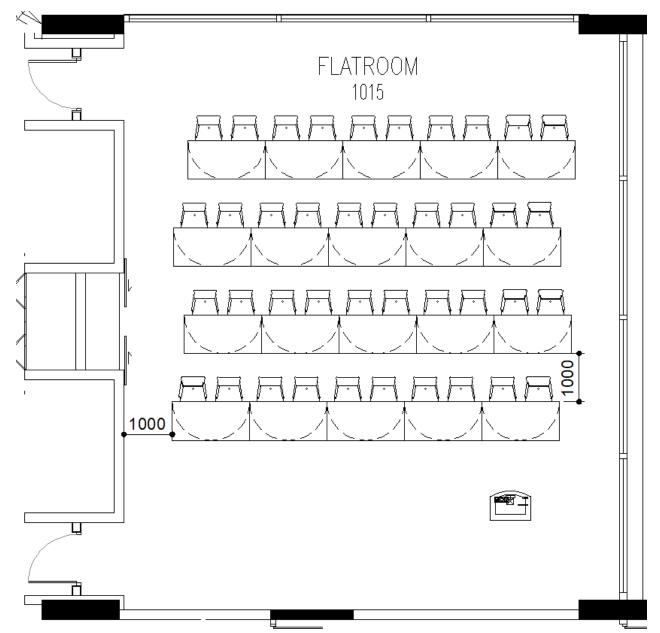
## Flatroom 1015 Boardroom Setup (Default)

Seating Capacity = 36 pax



#### Flatroom 1015 Classroom Setup

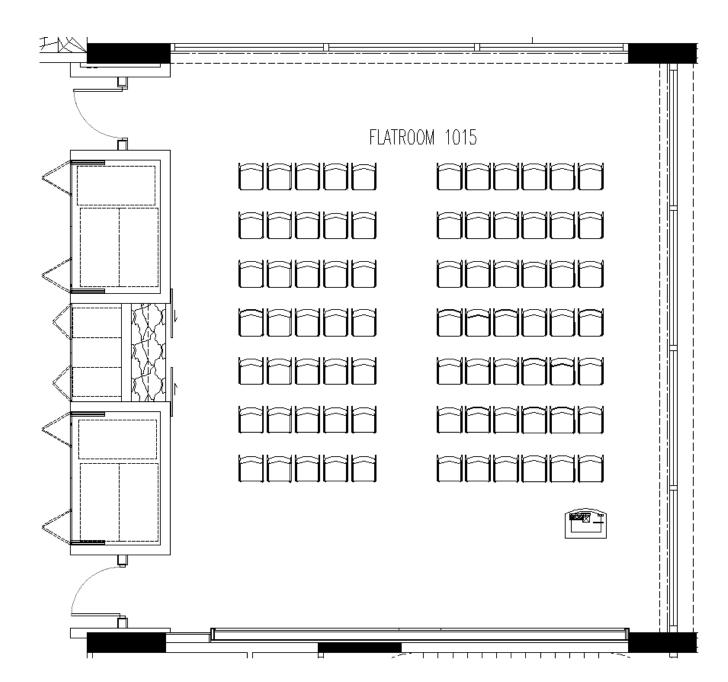
Seating Capacity = 40 pax





## Flatroom 1015 Theatre Setup

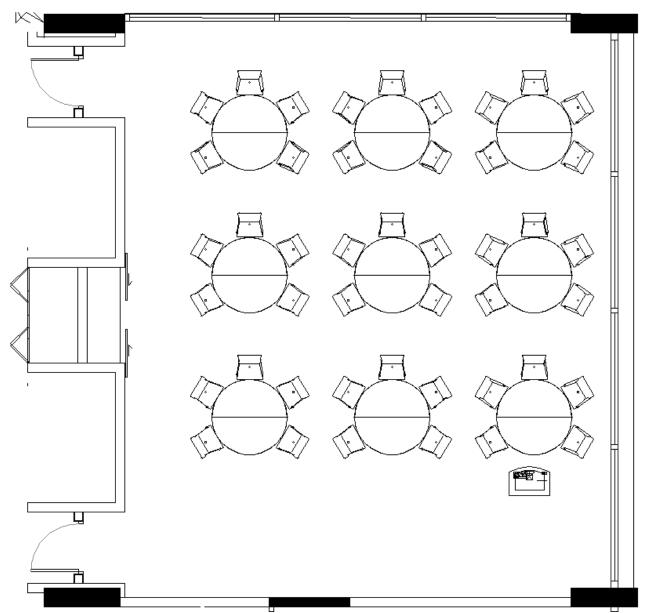
Seating Capacity = 77 pax





#### Flatroom 1015 Cluster Setup

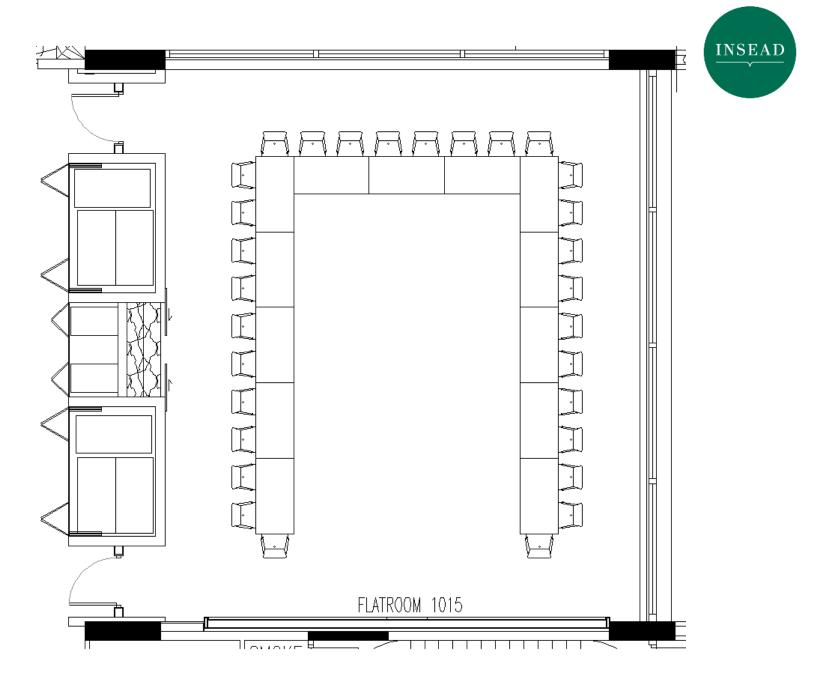
Seating Capacity = 45 pax





#### Flatroom 1015 U-Shape Setup

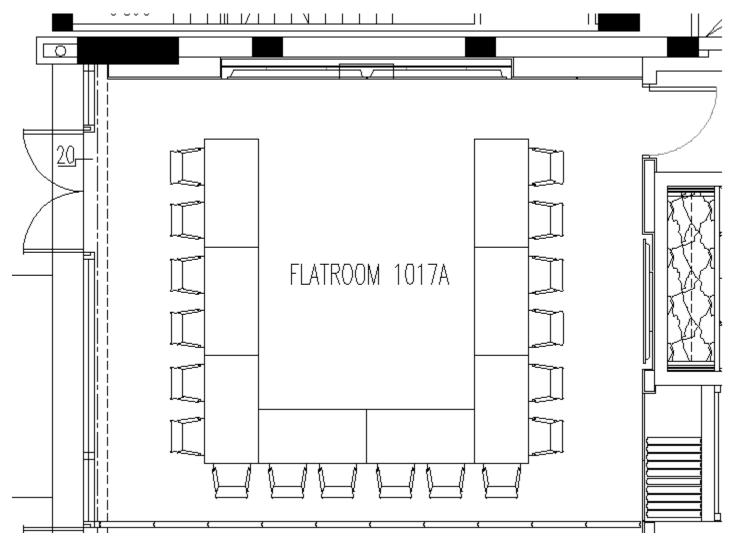
Seating Capacity = 30 pax



#### Flatroom 1017A U-Shaped Setup (Default)



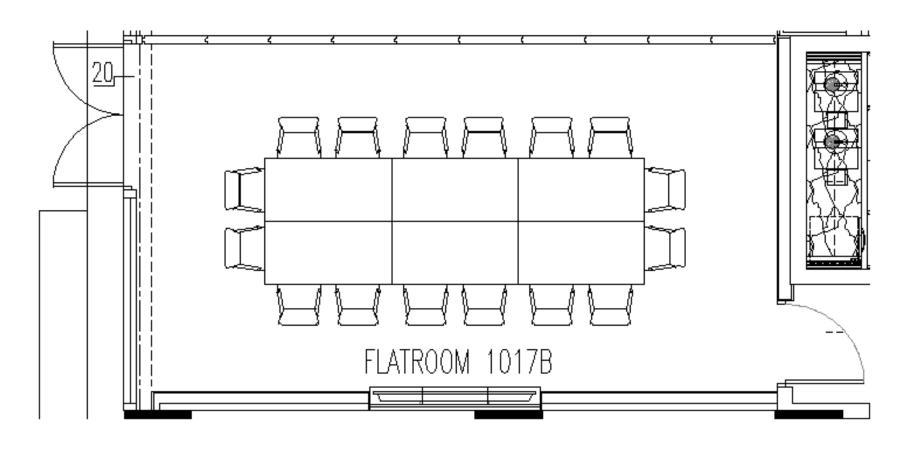
Seating Capacity = 18 pax



#### Flatroom 1017B Boardroom Setup (Default)

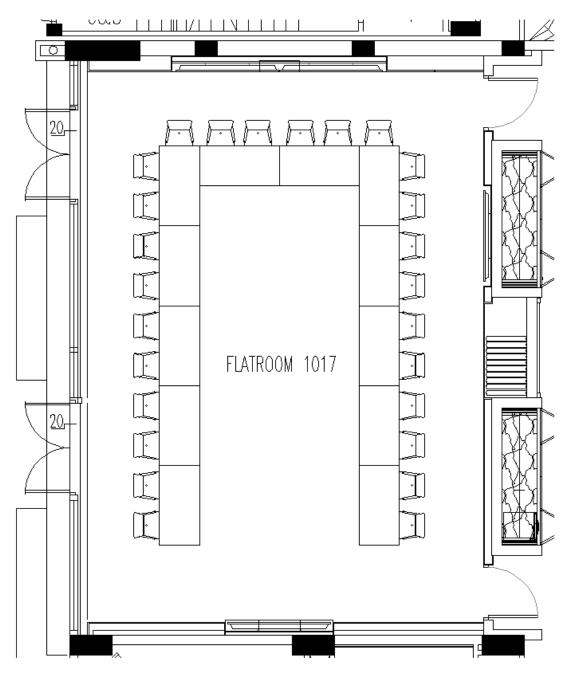


Seating Capacity = 16 pax



#### Flatroom 1017A/B U-Shaped Setup (Default)

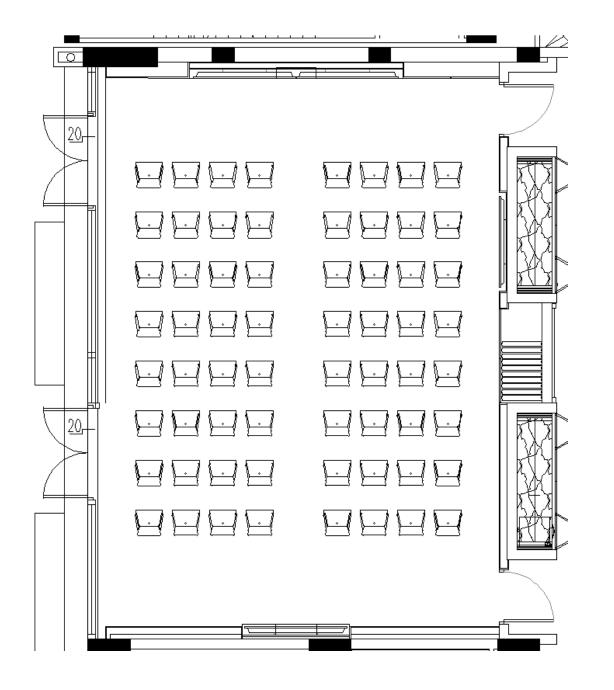
Seating Capacity = 26 pax





## Flatroom 1017A/B Theatre Setup

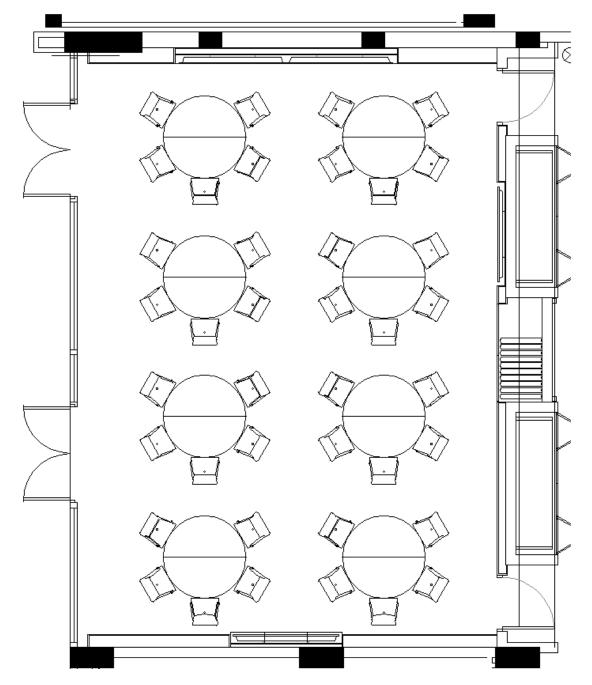
Seating Capacity = 64 pax





## Flatroom 1017A/B Cluster Setup

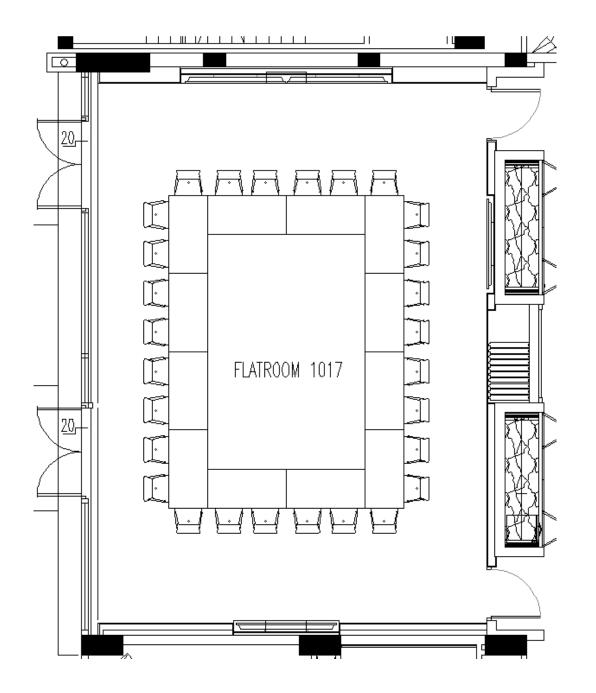
Seating Capacity = 40 pax





## Flatroom 1017A/B Boardroom Setup

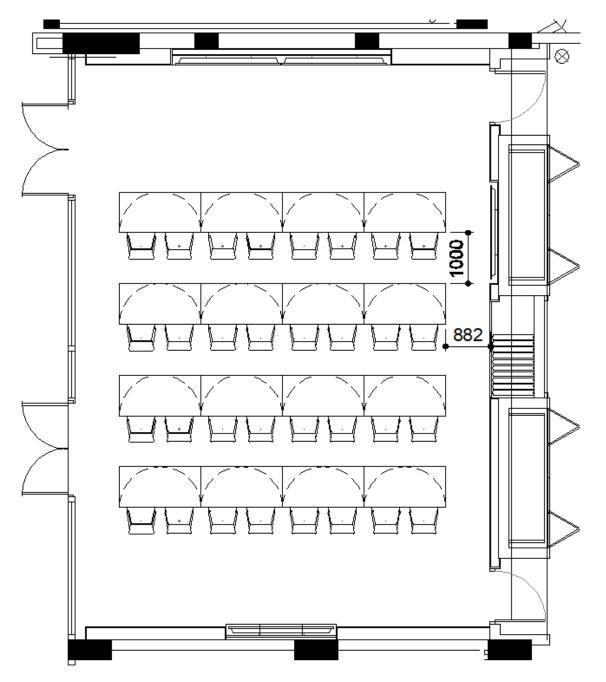
Seating Capacity = 28 pax





## Flatroom 1017A/B Classroom Setup

Seating Capacity = 32 pax

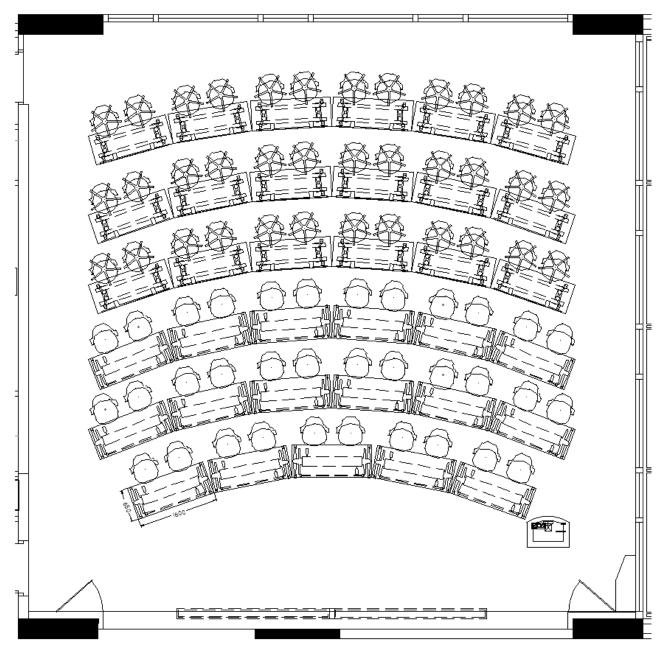




#### Flatroom 359 Classroom Setup (Default)

Seating Capacity = 70 pax

LEGEND	
$\bigcirc$	Low Chair
	High Chair
	Low Table
	High Table

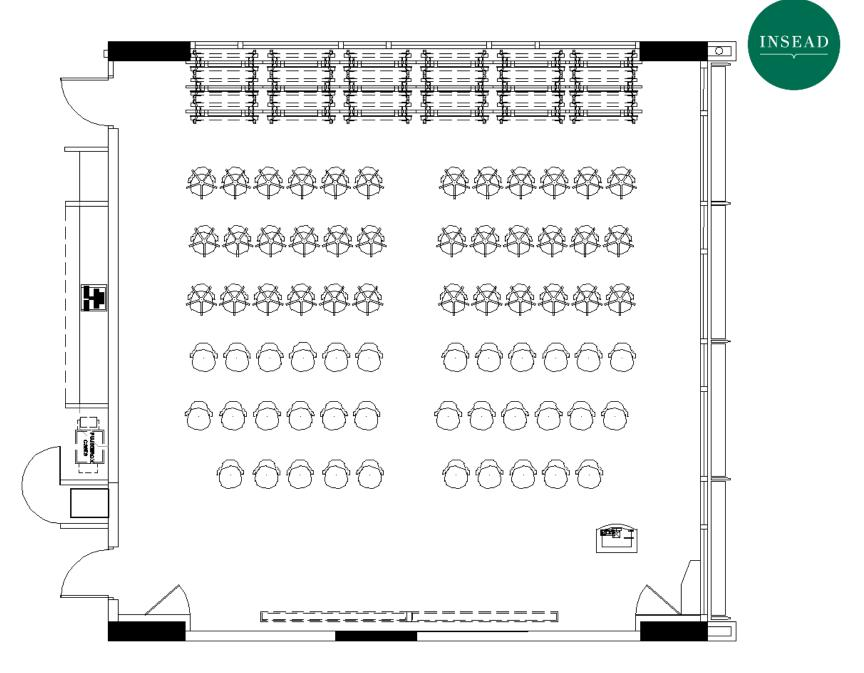




## Flatroom 359 Theatre Setup

Seating Capacity = 70 pax

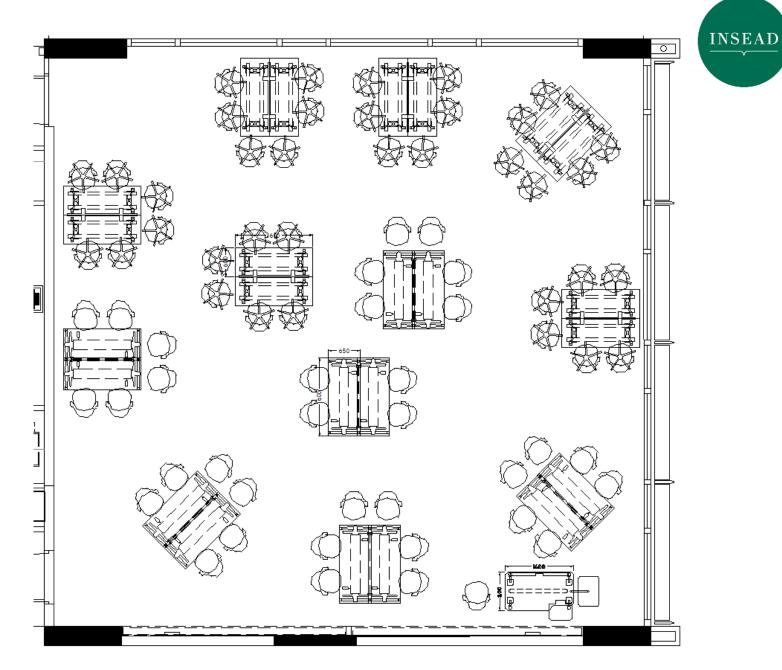
LEGEND	
$\bigcirc$	Low Chair
***	High Chair
	Low Table
	High Table



#### Flatroom 359 Cluster Setup

Seating Capacity = 70 pax


LEGEND	
$\bigcirc$	Low Chair
8	High Chair
	Low Table
	High Table



#### Flatroom 359 U-Shaped Setup

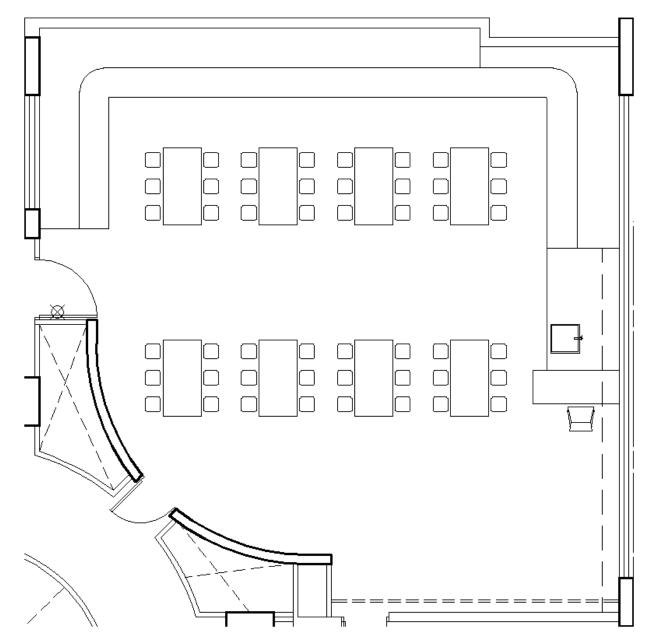
Seating Capacity = 52 pax

LEGEND	
$\bigcirc$	Low Chair
*	High Chair
	Low Table
	High Table



## Creative Garage 302 Classroom Setup

Seating Capacity = 48 pax

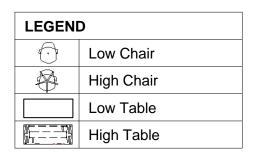


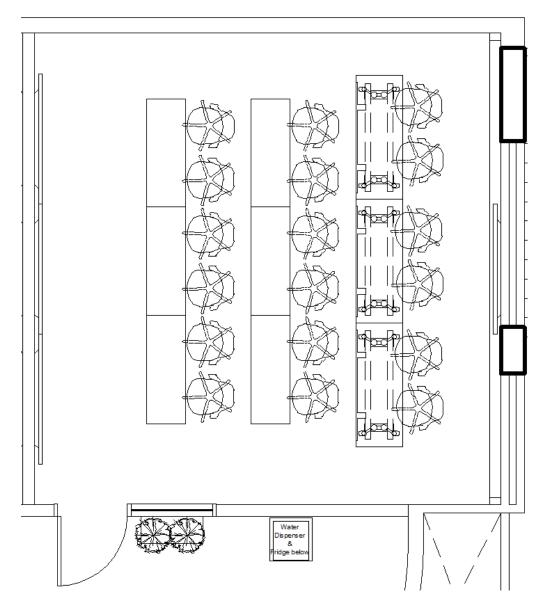


Gilbert Sauvage Teaching Suite 301A

Classroom Setup (Default)

Seating Capacity = 18 pax



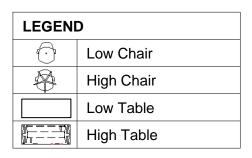


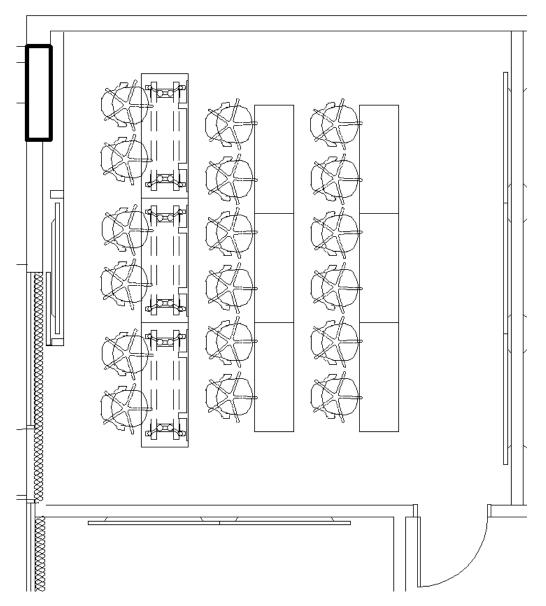


Gilbert Sauvage Teaching Suite 301B

Classroom Setup (Default)

Seating Capacity = 18 pax

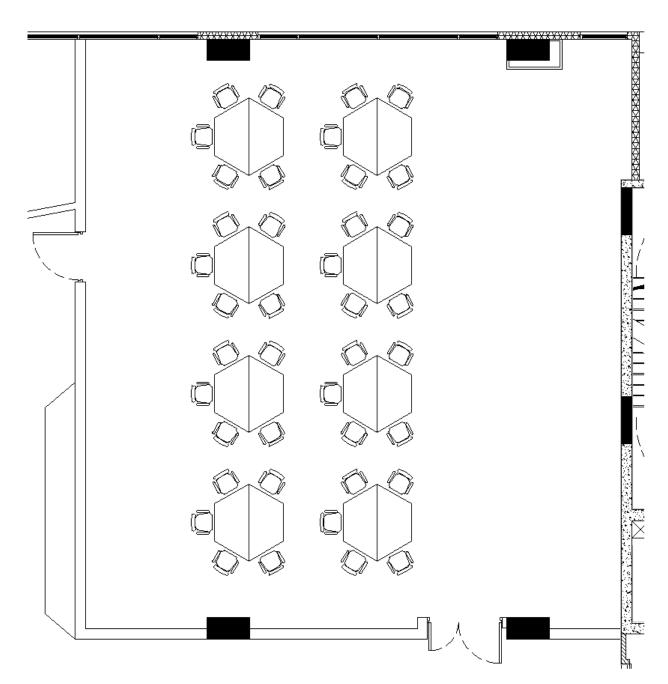






### Flatroom 2018 & 4078 Cluster Setup (Default)

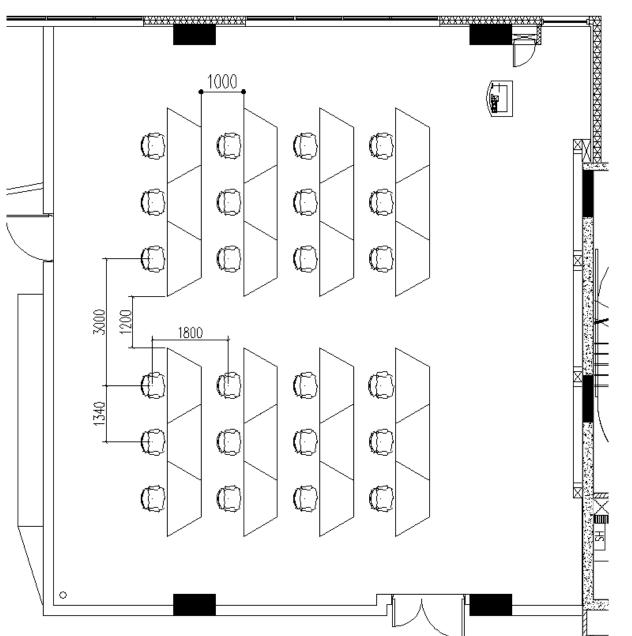
Seating Capacity = 40 pax





# Flatroom 2018 & 4078 Classroom Setup

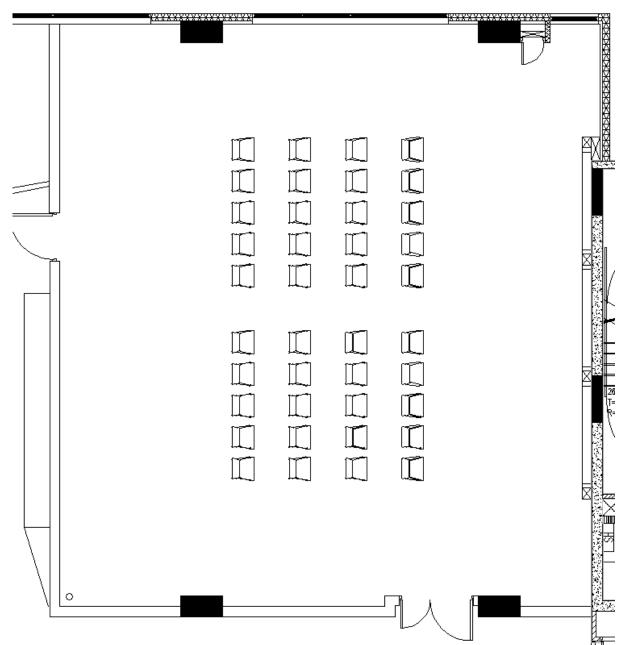
Seating Capacity = 24 pax





### Flatroom 2018 & 4078 Theatre Setup

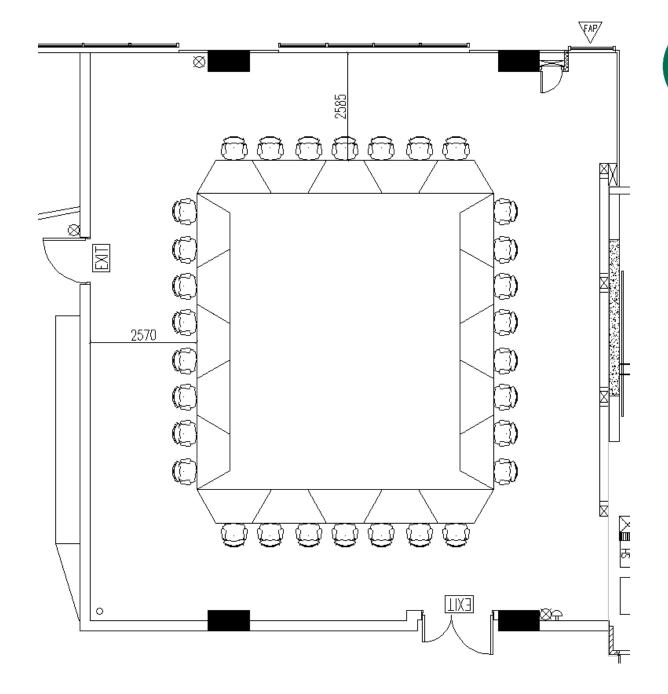
Seating Capacity = 40 pax





# Flatroom 2018 & 4078 Boardroom Setup

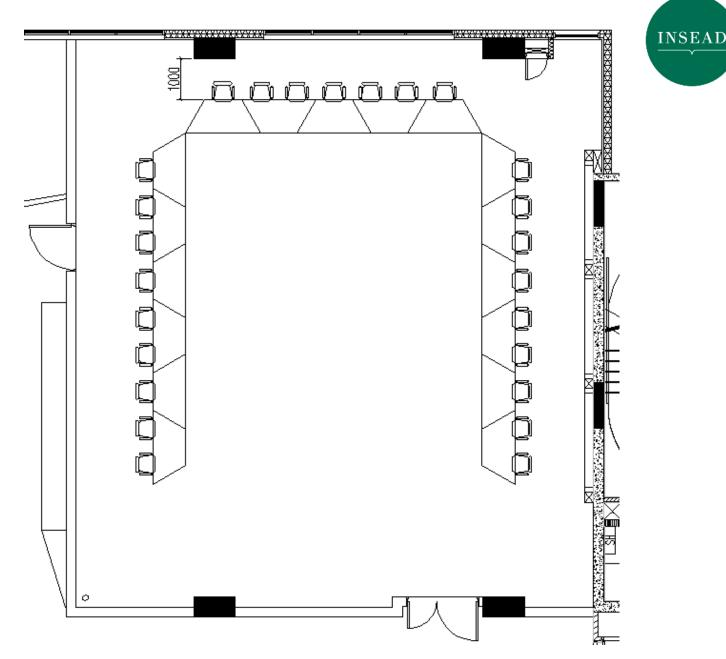
Seating Capacity = 30 pax



INSEAD

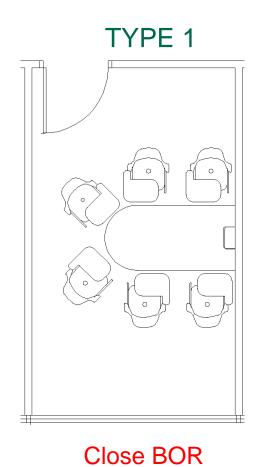
# Flatroom 2018 & 4078 U-Shape Setup

Seating Capacity = 25 pax

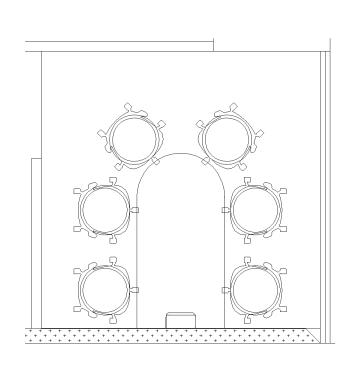


# Main Building – Open & Close BOR Type 1, 2 & 3





TYPE 2



TYPE 3

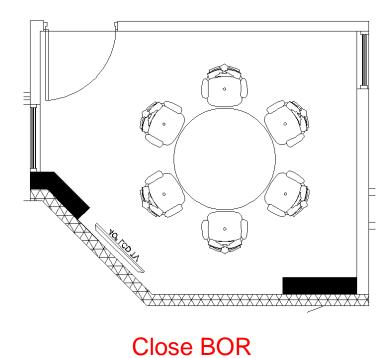
Open BOR

Open BOR

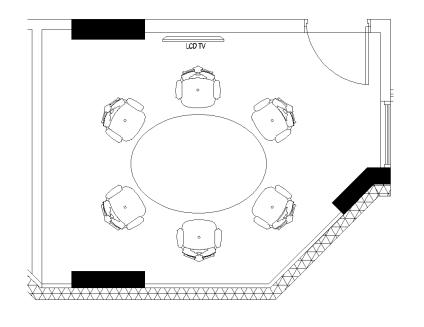
# LDC Building – Close BOR Type 4 & 5



Type 4



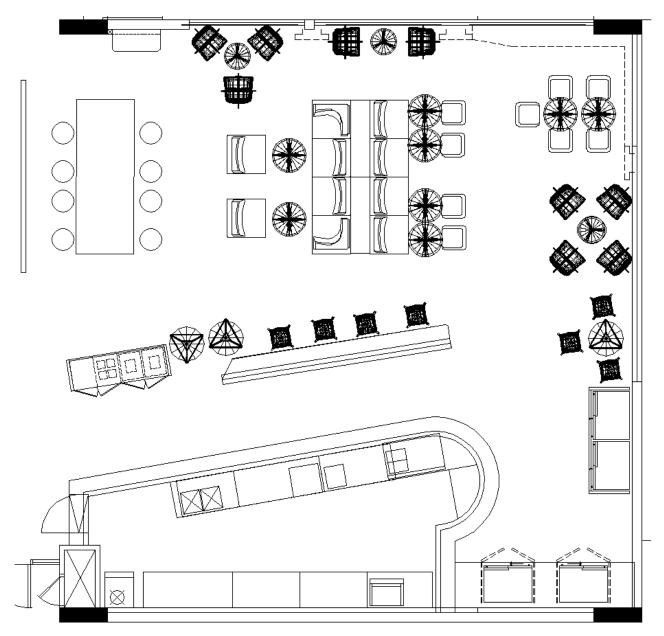
Type 5



Close BOR

# grind&brew

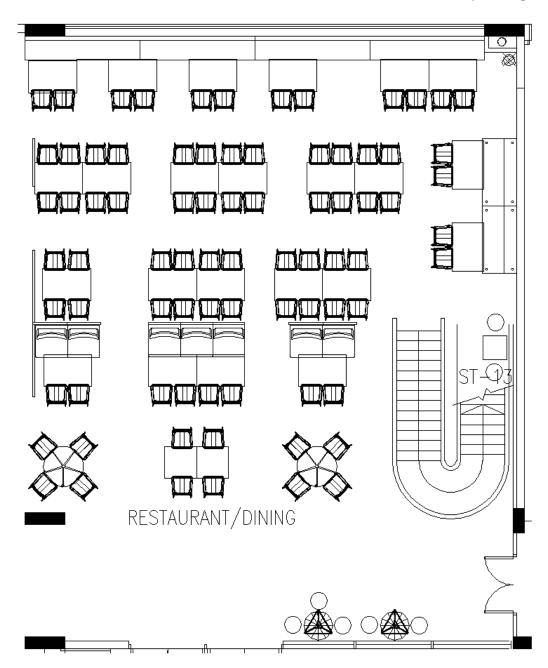
Original Capacity = 43 pax





#### IN THE HUB

Original Capacity = 108 pax

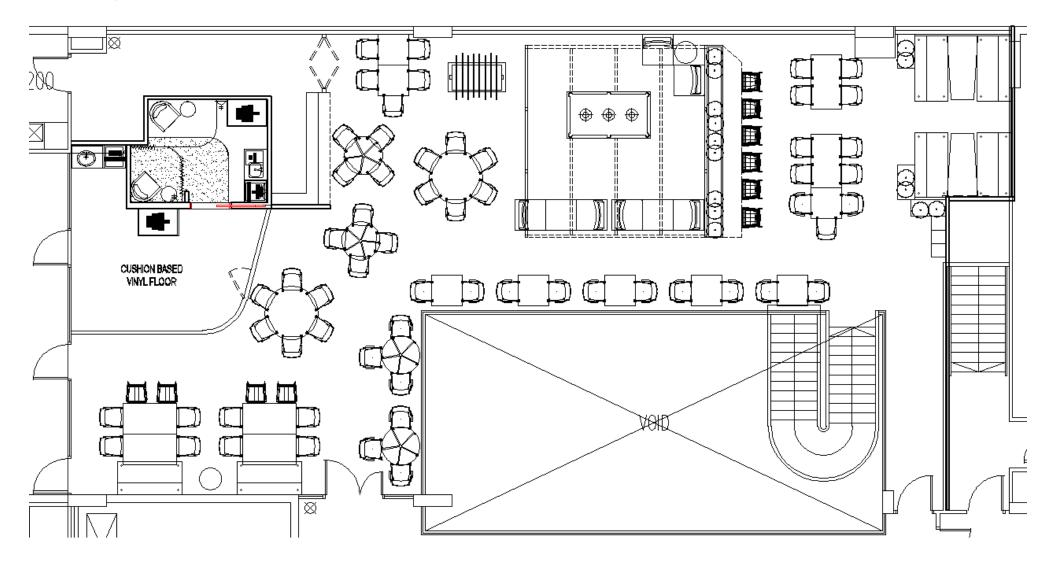




#### Mezzanine

# INSEAD

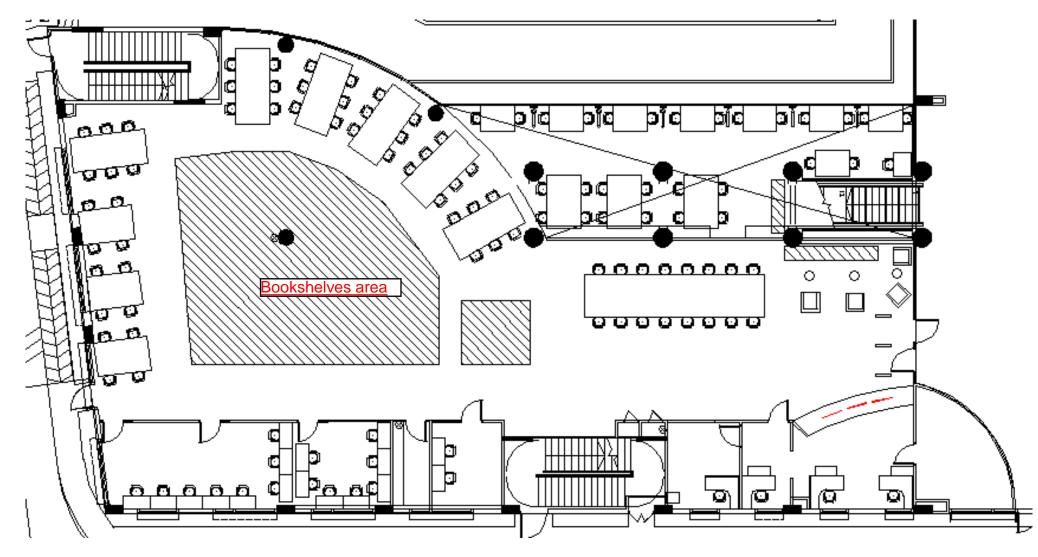
#### Original Capacity = 88 pax



# Research and Learning Hub

Seating Capacity = 110 pax

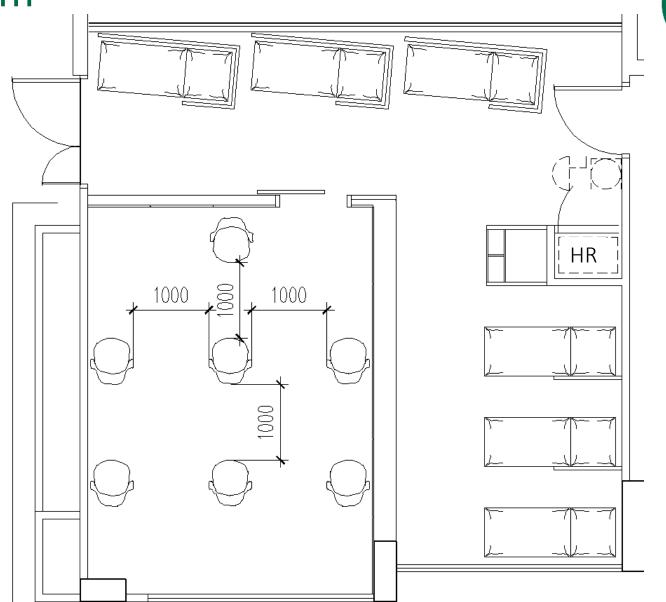




INSEAD

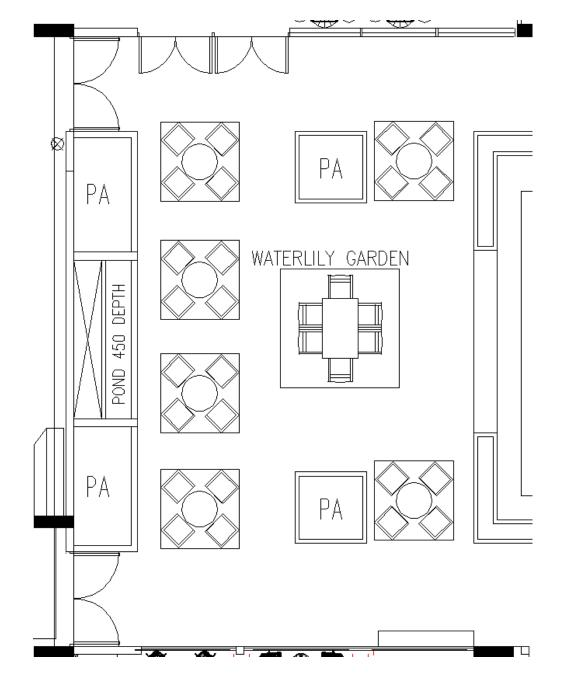
Quiet & Relaxation Room

Seating Capacity = 13 pax



# Waterlily Courtyard

Original Capacity = 30 pax



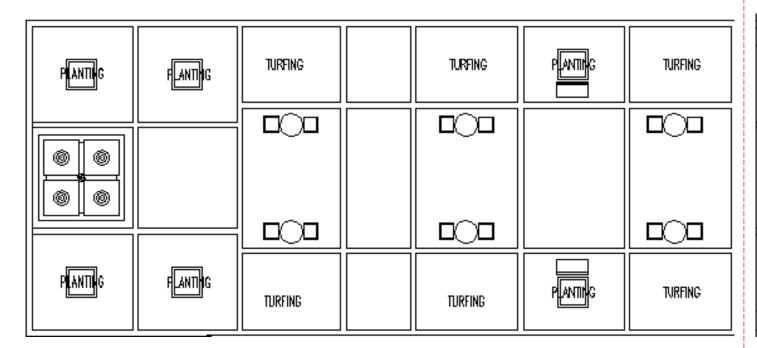


### Residences Courtyard

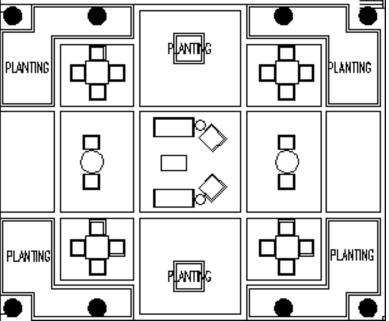


**Open Area** 

Capacity = 12 pax



Covered Area
Capacity = 26 pax



### LDC Courtyard

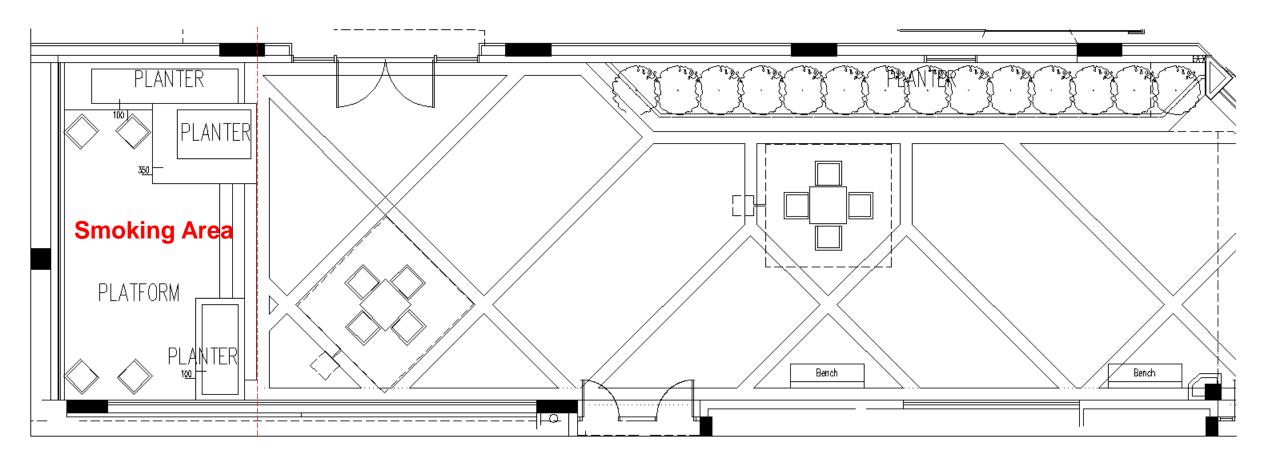


**Smoking Seating Area** 

Capacity = 4 pax

**Umbrella & Bench Seating Area** 

Capacity = 12 pax



### Summary



#### Please take note of the following information:

- 1) Movable seats are arranged with 1 meter spacing in Quiet & Relaxation Room.
- 2) All Flatroom & Amphi include 1 Flipchart, 1 Kidney Table with extension plug and 1 set of whiteboard markers with 1 whiteboard duster (per whiteboard) as default setup. No request required on ServiceNow for these items.
- 3) No consumption of food and no alcohol beverages are allowed in teaching spaces.
- 4) Special request for setup or exceeding current capacity requires prior approval. Please reach out to <a href="mailto:Richard.Li@insead.edu">Richard.Li@insead.edu</a> or <a href="mailto:Operations.Sg@insead.edu">Operations.Sg@insead.edu</a>.
- 5) These setup are subject to change without notice, from time to time at our sole discretion. You may refer to the latest version on **ONE INSEAD**.

